Welcome to NORWAY



NORWAY PRINTABLE PACK

brought to you by

CASE OF ADVENTURE

Country-Themed Kids Adventure Books & Novels! Are you looking for a way to teach your children about the world that has purpose and value, plus fun and adventure? That's what we aim to bring you with our Countries for Kids from CASE OF ADVENTURE!

COUNTRIES FOR KIDS FROM CASE OF ADVENTURE!

COUNTRY-THEMED UNITS FOR HOMESCHOOLERS - ages 7 to 11

Unique and exciting COUNTRY Studies!



EACH UNIT CONSISTS OF:

A TRAVEL MYSTERY NOVEL TO READ

A BEAUTIFUL ADVENTURE BOOK FILLED WITH PAGES OF LEARNING & TONS OF ACTIVITIES TO WORK THROUGH

The Novel and Adventure Book work together to teach your kids about each country.



In each novel, your kids will **experience the country** through the eyes of the Grey family as they go exploring, **see the sights**, sample the cuisine, **learn about the culture**, and solve a mystery along the way, while completing the **Discovery Agent missions** at the end of each chapter!

In each Adventure Book your Kids will **learn about the landmarks**, the flag and national anthem, **the capital city**, languages, **currency** and weather of the country. They'll **study maps**, learn some local expressions and jokes. They'll **solve clue cards using secret codes** and complete many **fun activities**.

The instructions pages at the back of each Adventure book take you through what to do each day of the Unit.

READ THE STORY - COMPLETE THE MISSIONS - EXPERIENCE THE CULTURE

STUDY THE COUNTRY - CREATE THE MINIBOOKS - DO THE ACTIVITIES - SOLVE THE CLUES

Your kids will embark on a thrilling adventure in a foreign land, and have a ton of fun learning about another country in a way they'll never forget!

Copyright

All material, printables and downloads from caseofadventure.com are copyright CASE OF ADVENTURE 2019, except where used under rights granted by the original copyright holder, including under Creative Commons licenses where attribution has been given. All rights reserved.

Personal Use Only. No commercial use.

This product, from CASE OF ADVENTURE is provided to you for your personal use only. Accordingly, you agree that you will not copy, reproduce, alter, modify, create derivative works, or publicly display content from it, except for your own personal, non-commercial use.

Any use of this product that infringes upon the intellectual property rights of CASE OF ADVENTURE or that is for commercial purposes will be investigated, and the owner shall have the right to take appropriate civil and criminal legal action.

Modifications of Terms:

CASE OF ADVENTURE shall have the right to modify the terms of this Agreement at any time, which modification shall be effective immediately and shall replace all prior Agreements.

You are more than welcome to:

Save the files to your computer and print copies for yourself whenever you would like.

Link directly to caseofadventure.com to share this product with others.

Write blog posts using picture of your students using this product as long as proper credit is given to CASE OF ADVENTURE caseofadventure.com

Please do not:

Host any of the files on your own or other sites.

Reproduce, repackage, or redistribute the contents in whole or in part, for any reason.

Use this product for commercial purposes.

Transmit or store any resources on any other website or other form of electronic retrieval system.

If you have any questions please feel free to email me directly karyn@caseofadventure.com. I will do my best to respond promptly.

ENJOY!





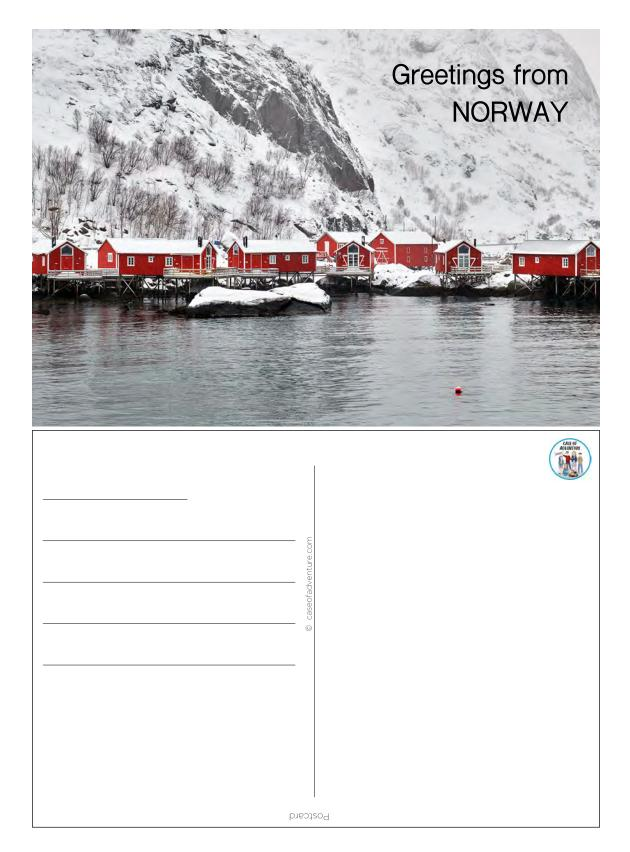
Draw the Norhern Lights.

Research and write about a food from Norway.

Research and write about the vikings from Norway.

Write a fun fact you have learned about Norway.






Cut around the outside of both sides as one. Fold over and glue back to back.

NORWAY FUN FACTS

- 1. Norway's unofficial national dish is Grandiosa frozen pizza.
- 2. Norway introduced salmon sushi to japan.
- 3. Norwegians are said to read more than people in any other country.
- 4. The Laerdal Tunnel is the longest road tunnel in the world. It is 24.5km (15 miles) long.
- 5. The land of Norway is longer than any other country in Europe.
- 6. Norway has more than 50,000 islands.
- 7. Half of the new cars in Norway are electric or hybrid.
- 8. Skateboards were banned between 1978 and 1989.
- 9. A Norwegian called Erik the Red discovered Greenland, and his son later discovered America before even Christopher Columbus.
- 10. There are hundreds of thousands of lakes in Norway.
- 11. In a part of Norway, in the summer the sun never sets, and in the winter it never rises.
- 12. To thank the United Kingdom for helping them in WW1, every Christmas Norway gives them a huge Christmas tree.
- 13. The Kingdom of Norway has a king and celebrates the signing of its constitution on May 17 They call that day Consitution Day.
- 14. If you put a Norwegian passport under an ultraviolet light, it reveals a picture of the northern lights.
- 15. In 2008, a Norwegian penguin was knighted. His name is Sir Nils Olav III.
- 16. A Norwegian man called Thor Bjørklund invented the cheese slicer we use today. Paper clips were also invented by a Norwegian.

NORWAY CROSSWORD



Down:

- 1. A large, slowly-moving piece of ice
- 2. Known for wearing horned helmets, though this is a myth
- 3. The god of thunder in Norse mythology
- 4. A sea nlet between high cliffs
- 5. The time of year when the sun never sets
- 7. The capital of Norway
- 9. Norwegian fish soup
- 11. The royal national animal of Norway
- 12. A type of fish that migrates upriver in Norway
- 13. King of Norway

Across:

- 6. Norwegian money
- 8. Green and purple light in the sky at night, usually near the poles
- 10. A Viking who discovered Greenland
- 14. The area of Europe with Norway, Sweden and Denmark
- 15. An animal with antlers that some Norwegians keep herds of



V DIEYEH .21 nomle2 .2[noiJ .[[Fiskesuppe olsO .7 15. Reindeer 5. Midnight Sun eivenibnes2 .41 3. Thor 4. Fjord IO. FUK ING KGQ 8. Northern Lights 2. Vikings 6. Kroner 1. Glacier ACross uwog

NORWAY COLORING



THINGS TO SEE IN NORWAY

If you are in Norway there are many things to see. I have picked just a few of them to share with you. The first is Akhershus Fortress. It is located in Oslo, the capital of Norway. It was built to protect Oslo from any invaders. It's now a historic landmark. In around 1588 it was made into a castle by King Christian IV. If you visit today, you will see all kinds of things from medieval living quarters to dark dungeons.

Another thing that you must see if you are in Norway are the northern lights. They are a beautiful spectacle that light up the sky with colors. The lights are also known as Aurora Borealis and can be best seen in northern parts of Norway.

You should also check out Mount Floyen. You can either hike or take the funicular up to an observation area near the top of the mountain. From up there you have a great view of Bergen, one of the biggest cities in Norway. If you get hungry you could order lunch at the Floyen Folk Restaurant.







SAYING THINGS IN NORWEGIAN

Hello - Hallo Goodbye - Ha det Yes - Ja No - Nei Thank you very much - Tusen Takk My name is... - Jeg heter (fill in your name) I love you - Jeg Elsker deg I like ice cream - Jeg liker iskrem I hate ice cream - Jeg hater iskrem

NORWAY QUICK FACTS

Capital: Oslo Currency: Norwegian Kroner Form of government: Constitutional Monarchy King: Harald V Royal National Animal of Norway: Lion Population: 5 million

FISKESUPPE

Ingredients 4 cups fish stock 2 tbsp flour 1/2 cup double cream 2 carrots, diced 3 potatoes, diced 1 leek, roughly chopped

1 tsp white wine vinegar Pinch of sugar 400g fish (any kind you like), cut into chunks Salt Black pepper



Method:

- 1. Bring the stock to a simmer in a medium pot.
- 2. Add the chopped vegetables and leek, then simmer for 3-4 minutes, so the vegetables start to soften.
- 3. Whisk the flour into the cream, then whisk it into the stock to make a smooth soup.
- 4. Add the vinegar, sugar, salt and pepper to taste.
- 5. Bring the soup to a boil, add the fish chunks, and cook for 5 minutes, or until the fish pieces are cooked.
- 6. Serve immediately with bread and butter

recipe from https://www.greatbritishchefs.com/recipes/norwegian-fiskesuppe-recipe

RØMMEGRØT (DESSERT)


Ingredients 4 cups milk 3/4 cup flour 1/4 cup sugar Pinch of salt 1/2 cup butter, plus more for serving Cinnamon sugar for serving

Instructions

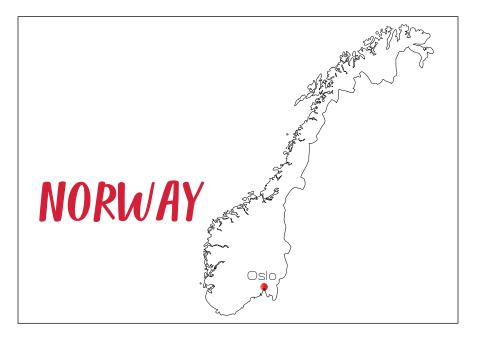
- 1. Mix the flour, sugar, and salt in a small bowl.
- 2. Melt the butter.
- 3. In a large saucepan, bring the milk to a simmer, stirring constantly so it doesn't burn.
- 4. Stir the flour mixture into the melted butter to make a thick paste. Whisk this into the milk, then bring it to a boil.
- 5. Once the mixture boils, Turn the heat down to low and cook for 5 more minutes.
- 6. Serve in bowls with warm butter and cinnamon sugar.

recipe from https://www.afarmgirlsdabbles.com/rommegrot/

DECORATIVE FLAGS FOR YOUR NORWAY MEAL



Cut around each set of two flags - fold over toothpicks to make flags



MAP OF THE KINGDOM OF NORWAY




MARK THE POSITIONS ON THE MAP



CUT OUT AND MAKE A NORWAY PICTURE







FLAG OF THE KINGDOM OF NORWAY

According to tradition, white means peace and honesty. Red signifies hardiness, strength and bravery; and blue means justice, perseverance and loyalty. The colors were originally chosen because they represented freedom for other countries, such as France and America.

